



Viega.

CONNECTED IN QUALITY.

Here at Viega we know: Quality is everything. Without quality, everything means nothing. That's why we strive to surpass ourselves each and every day. And it's why we're working hard to achieve our vision for the future – with active input from our customers and without losing sight of our past.

Viega has been connected in quality for over 120 years. Our family-owned company had its sights set on revolutionising installation technology from the very beginning. And now Viega has over 4,700 employees and ten sites, making it one of the world's leading installation technology companies with a reputation for staying true to its roots and setting its own standards.

As an innovation driver, we focus on more than just products – we create solutions that make people's lives better and maintain drinking water hygiene, energy efficiency, convenience and safety. With our intelligent systems, we are installing the lifelines for the buildings of tomorrow. We are also turning rooms into living spaces.

Viega's mission is to keep open lines of communication with customers and support them in their day-to-day work. That's why we share our expertise with customers around the world, marry materials and technology with convenience, dedicate ample time to quality assurance and invest in research and development. The result is an integrated system of more than 17,000 items that can be delivered in no time without any hassle.

Quality is everything. Without quality, everything means nothing.







CONTENTS

6

Viega Megapress: Saves installation time, labour costs and a lot of welding work.

8

Viega Megapress: Quick, clean, safe and completely weld-free.

10

SC-Contur: Ensures leakproof installation of steel pipes. For sure.

12

Industrial and plant room construction: For stringent requirements and highest standards.

14

Domestic technology: A big advantage even on a small scale.

16

Viega Megapress press-in branch connector: Direct connection in just two minutes.

Viega M

Viega Megapress G: Puts an end to welding work in gas installations.

20

Viega Megapress G: Withstands all - even the highest requirements.

22

Pressguns: Permanent connections made in seconds.

24

Pipe overview.

26

The product range.











Whether thick- or thin-walled, painted or galvanised, coated or black – steel pipes can be used in a wide range applications have long service lives and are particularly robust. So it is a good thing that Viega has come up with yet another genuinely innovative technology: Megapress. This system means that steel pipes can now make economic sense in heating, cooling or industrial plant applications.

One system for all applications

Viega Megapress is the press technology specifically designed for thick-walled steel pipes. The formed-pipe connectors made of 1.0308 steel material with a zinc-nickel coating guarantee the highest quality and durability, and therefore of course a long service life. Steel pipes in compliance with DIN EN 10255 with threaded pipe quality and in compliance with DIN EN 10220/10216-1 and DIN EN 10220/10217-1 in boiler pipe quality, in the sizes % to 4 inches, can be connected safely and reliably using the Viega Megapress system.

An economic advantage

Viega Megapress has a clear advantage over common connection methods for thick-walled steel pipes. Especially when it comes to welding, cold press technology is far superior. Although welding is a proven method still today, it always involves high time expenditure, permanent fire risk and strenuous physical effort. This does not only render welding economically unattractive - carrying heavy gas cylinders and welding apparatus is a really back-breaking job, especially if the connection is located several metres high or at hard-to-access locations. Cold press connecting technology makes Viega Megapress simply faster, safer, and more efficient. Viega press tools also make sure that connections are durable and safe.

Certification
TÜV, KITEMARK
TÜV, KITEMARK
VdS, FM
DNV/GL, LR, RINA
TÜV
MPA, FFI

Through thick and thin

Viega Megapress can be used to connect both thick-walled steel pipes of threaded pipe quality and pipes of boiler pipe quality - even in the intermediate sizes 38,0, 44,5 and 57,0 mm. The connectors are especially designed for processing different external pipe diameters and wall thicknesses, thus offering maximum flexibility.



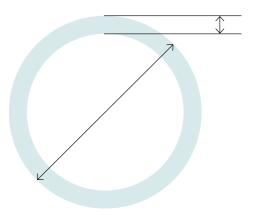












Pipe wall thicknesses and diameters according to DIN EN 10255, DIN EN 10220/10216-1 and DIN EN 10220/10217-1.

Whether seamless, welded, galvanised, industrially painted, epoxy-resin coated or black: Viega Megapress connects pipes with the most different surfaces. Durable and safe - from % to 4 inches!

34 inch 1 inch 1¼ inch 1½ inch 2 inch 2½ inch 3 inch 4 inch % inch ½ inch

- Megapress S (FKM sealing element)
 - Megapress (EPDM sealing element)
 - Megapress G (HNBR sealing element)






















QUICK, CLEAN, SAFE AND COMPLETELY WELD-FREE.

Black steel pipes formerly meant: welding work. With Viega Megapress, press technology now finds its way into steel pipe installation and delivers a whole range of advantages.



Up to 60% faster completion

The connection with Viega Megapress is ready in a few working steps. Just cut the steel pipe to length, deburr and clean it, and transfer the insertion depth of the connector to the pipe end (Fig. 1). Then put the connector on the pipe and apply the press jaw or press ring (Fig. 2). Join Megapress connectors from % to 2 inches with the aid of a Viega press machine (Fig. 3), and in addition establish a force-fit connection for pipes from 21/2 to 4 inches using the Pressgun Press Booster (Fig. 4). Finally remove the safety tag on the press connector to indicate that pressing had already been completed at this place. It is irrelevant which steel pipe wall thickness is used as long as the pipes are compliant with DIN EN 10255, DIN EN 10220/10216-1 or DIN EN 10220/10217-1.

The result is a safe and guaranteed leakproof connection which is ready for use. Cooling times or a fire guard are no longer necessary. And the best of all: Press technology is not only safer and easier but also more efficient. Viega Megapress can save up to 60% installation time compared with welding for the sizes from % to 2 inches for the connection technology. It is even up to 80% for sizes from 21/2 to 4 inches. Megapress XL can be used for example to complete a press connection of 4 inches in less than 20 seconds. As the circumstances may be, welding takes more than 25 minutes. It's similar with other methods such as threaded, roller groove, or coupling connections. They can also in terms of speed not keep up with cold press technology and consume significantly more time.

A new dimension of force

With the XL dimensions, larger steel pipes from 21/2 to 4 inches can be pressed as well. It's logical that the force needed for a force-fit connection increases - but equally logical and clever is the Viega solution: the Pressgun Press Booster. This force booster which is attached to a Viega press machine ensures the required press energy for a reliable connection. The geometry of the spherical heads of the hinged adapter jaw had been especially developed for pressing with the Megapress XL press rings. This geometry reliably transfers the higher pressing force and rules out accidental use with incompatible press rings. The carrying strap additionally attached to the press tool as well as the low weight of the Pressgun Press Booster ensure the best possible ergonomics while working. This makes the Pressgun Press Booster one of the most innovative solutions on the market.

In addition you find the installation steps on: viega.com/Video-megapress



The steel pipe is cut to length and cleaned. Then the insertion depth is measured and marked, then the Megapress connector is put on the pipe up to the mark.



For pressing Megapress connectors from 11/4 inch upwards, only press rings with hinged adapter jaws are used. For smaller sizes between % and 1 inch, both press jaws and press rings with hinged adapter iaws are available.



The connector is pressed in a few seconds using a Viega press machine thus connecting it with the pipe by a force-fit connection.



REASONS FOR VIEGA MEGAPRESS

- In terms of economy, up to 60% less installation time for connection compared with welding for sizes from % to 2 inches, and up to 80% for sizes from 21/2 to 4 inches.
- Absolutely fire-safe, because neither flames nor fumes arise with cold press technology.
- No additional time and cost expenditure for fire protection precautions.
- Viega SC-Contur in all Megapress connectors. This immediately indicates any inadvertently unpressed connections during the pressure test.
- For universal use. Presses thick-walled steel pipes with nominal connection diameters from % to 4 inches, regardless whether the pipe is seamless, welded, black, galvanised or epoxy resin coated.
- Thanks to the innovative Pressgun Press Booster, steel pipes of sizes 21/2, 3, and 4 inches can also be force-fit connected.



Megapress XL connectors are pressed easily, quickly and safely using a press machine and the Pressgun Press Booster.



Viega Megapress with SC-Contur

ENSURES LEAKPROOF INSTALLATION OF STEEL PIPES. FOR SURE.

The unsurpassed economic advantage of press technology is obvious right from the very first connection. And when it comes to safety: Megapress – as with all Viega press systems – also stands out thanks to the SC-Contur.

Viega SC-Contur is an innovative safety feature that causes guaranteed forced leakage in unpressed connections. This identifies any inadvertently unpressed connections during the leakage test and they can be pressed subsequently. Viega SC-Contur ensures 100% safety – over the entire testing range.

Complex requirements, simple solution

Of course, Viega Megapress and Megapress S are equipped with SC-Contur. With the Megapress systems, the forced leakage is achieved by means of tolerance optimization between the press connector and the steel pipe.
Forced leakage is produced in Megapress by an optimised tolerance between the press connector and the steel pipe.
This is the best answer to the special requirements on a connector made by the different wall thicknesses and surfaces of steel pipes. Megapress becomes a flexible steel pipe connector system by matching the connector diameter to the large number of steel pipe variants (Fig. 1).

Safety at a glance

SC-Contur allows the leak tightness of the entire installation to be checked


simply but effectively. The dry testing range is between 22 mbar and 3 bar, while the testing range for wet leakage testing is from 1.0 to 6.5 bar. Viega Megapress thus does not only satisfy the requirements of common standards and regulations, but even surpasses them in some cases – for example with a significantly larger pressure range.

Sealing element

Not for drinking water

Viega Megapress is not suitable for installation in potable water pipelines, except for the Megapress silicon bronze adapter fitting for galvanised steel pipework. Every single connector has a clearly visible mark (Fig. 2). This rules out mixing up or accidental incorrect use of Viega Megapress.



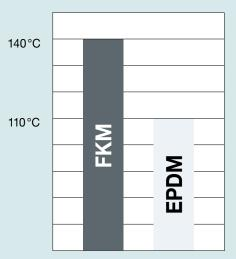


To prevent damage to the sealing element when the pipe is inserted, Megapress fittings up to 2 inches feature a protective separator ring. The cutting ring bites into the pipe during pressing and gives particular strength to the connection.

Safe for all applications

Megapress connectors of sizes from % to 2 inches have a profile sealing element made of EPDM (Fig. 3) and can be used for operating temperatures up to 110 °C. The Megapress S connectors are provided with FKM sealing elements and are suitable for operating temperatures up to 140 °C. The Megapress S connectors in the sizes from % to 2 inches have a round sealing element (Fig. 4) as well as a strengthened separator ring. The Megapress S XL connector in the sizes 21/2, 3 and 4 inches, on the other hands, are provided with round sealing elements with a larger cord size (Fig. 5).

With all Megapress sealing elements it is possible to press seamless, welded, galvanised, industrially painted, epoxy resin coated and black steel pipes using the same type of connector. In pressing, the Megapress profile sealing element encloses the pipe at three points simultaneously, ensuring that the connection is absolutely leakproof even where the surfaces are rough. The design of the Megapress S connectors provides for the same sealing characteristics, so no profile is needed.



Maximum operating temperatures of the various sealing elements



Megapress profile sealing element up to 2 inches



Megapress S sealing element up to 2 inches



Megapress XL sealing element over 2½ inches

Viega Megapress/Megapress S - for industrial and plant room construction FOR STRINGENT REQUIREMENTS AND HIGHEST STANDARDS.

Lots of things have to be observed for pipeline installation in industrial applications. Whether cooling systems, heating systems, sprinkler systems, compressed air systems or district heating plants - each application has unique requirements that may well make larger sizes necessary. In all such cases, Viega Megapress/Megapress S provide a variety of benefits that make the decisive difference.



Large pipe sizes for low temperatures

When it comes to cooling systems, it is generally known that larger dimensions are used to transport the required cooling capacity (Fig. 1). The XL sizes from 21/2 to 4 inches satisfy this requirement while making it possible to dispense with welding completely even for large cooling systems. The system can even be downsized without any problems using Megapress sizes from % to 2 inches.

Corrosion protection and time savings with one connector

Corrosion protection must be given special attention in cooling systems. The high temperature gradient between the medium conveyed and the surrounding room air quickly results in the formation of condensation water thus increasing the risk of corrosion. To avoid this, in most cases industrially painted steel pipes with a coating according to AGI-Arbeitsblatt Q 151 (AGI Worksheet Q 151) are used in cooling systems. However, if the installation is joined by welding, it is required to remove just this coating from

the pipe at first and then extensively re-apply it after welding. This is different when using Megapress. The connectors can be pressed immediately on the coated pipe according to AGI Worksheet Q 151.


Industrial heating systems

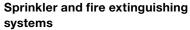
Thick-wall steel pipes are perfect for being used in industrial applications. The Megapress system can withstand the high industrial requirements and is installed quickly and safely thanks to the cold press technology.

Local and district heating plants

With the new Megapress S sizes of 3/8 to 2 inches, it is now possible to press thick-walled steel pipes in local and district heating plants as well. The press connectors can be used from the point of entry to the building for primary and secondary circuits with indirect connection as well as for systems with direct connection. The FKM round sealing element is suitable for operating temperatures up to 140 °C. The new Megapress S sizes (up to 2 inches) fulfil the stringent requirements of the AGFW specification sheet FW 524. Many examinations by independent laboratories as well as an inspection report from the Materialprüfungsamt Dortmund (MPA, Material Testing Agency) confirm the suitability for district heating plants in accordance with AGFW FW 524. Special components such as the flat sealing plug-in piece and PN 25/40 flange round off the Megapress S range of articles that have been designed for practical use.







Sprinkler systems of thick-walled steel pipe (Fig. 3) are mandatory due to their reliability, durability, stability and long service life in buildings of high risk classes, e.g. industrial and commercial facilities. After all, they must not only resist the intense heat in the event of a fire but also withstand the stringent external operational demands in everyday use. Viega Megapress with the sizes from ¾ to 4 inches is ideal for construction and extension of such sprinkler systems. The system complies with the specifications of the highest risk classes



and has VdS certification. Until now it was permitted to use only grooved coupling systems or welded systems in the highest fire hazard classes (production and storage risks). With Megapress, press technology can now be used without any concerns.



Compressed air systems and technical gases

Good examples for steel pipe installations in industrial applications are compressed air systems (Fig. 4) and pipe networks for technical gases such as for example nitrogen (Fig. 5). Viega Megapress also in these cases satisfies the high requirements, facilitates installation in the ceiling area of industrial buildings, and enables convenient T-piece installation for extra fast, safe, and clean connection with devices.



Viega Megapress in domestic technology

A BIG ADVANTAGE EVEN ON A SMALL SCALE.

Thick-walled steel pipes have always played a decisive role in heating installations due to their ruggedness. They can be frequently found in new installation systems but also in older systems and thus in refurbishments. It is an advantage having such a wide-range system as Viega Megapress available.

Simple connection of old and new

It is common to find steel pipe installations during the refurbishment of older residential buildings. Due to their ruggedness, there can often be decades-old pipelines that are in a good condition. Often the installer has to establish a connection with the existing installation, e.g. when replacing the boiler. Until now it was only possible to connect a new boiler with an existing steel pipe system by the time-consuming installation of a threaded adapter or welding. Especially in this case it happens that water running with a delay extends the installation period. In addition, there is an increased risk of fire caused by highly

combustible materials used within the old building's construction. Megapress makes welding unnecessary and consequently rules out any fire risk. Press technology ensures a safe and fast work sequence as well as economic connection to the existing thick-walled steel pipes.

Fast crossover from the boiler pipe to the threaded pipe

Megapress does not only make the general connection to existing steel pipes an easy task. Easily connecting pipes with different sizes is also possible. The Megapress adapters and reducing sleeves now allow unproblematic con-

nection of steel pipes with the special external diameters of 38,0, 44,5 and 57,0 mm (Fig. 1).

No costs for additional tools

The connectors are – in spite of the special boiler pipe dimensions – installed with the existing Megapress press rings. For trade professionals, this means: no costs for additional tools!





Great benefits even from % inch

With the size % inch Viega offers all that is necessary for the laborious task of replacing radiators in steel pipe installations - and thus it is a genuine problem solver, for example for the refurbishment of old buildings. Megapress not only eliminates any fire risk (thereby protecting the existing building), but also prevents floor and wall coverings becoming damaged or soiled. This is because

when working with the welding torch or the thread cutter, the difficult space conditions make it almost impossible not leaving any traces behind. Megapress can now be used to connect new radiators to existing steel pipes fast, easy and simple (Fig. 2).

Just squeeze repairs in

It's similar when it comes to a repair or subsequent installation of T-pieces for a radiator connection. With welding this is a time consuming challenge, but one that can be easily overcome with the Viega Megapress sliding repair sleeve (Fig. 3). The piece concerned is cut out, the sliding repair sleeve installed in between and then pressed-in safely. Repair or extension is ready.



Special adapter for drinking water pipelines

The Viega Megapress system is not suitable for being used in drinking water systems. Nevertheless, galvanised steel pipelines can still be found in existing drinking water installations. The Megapress adapter of silicon bronze (Fig. 4) allows for continued use of copper and stainless steel pipes without restrictions, making refurbishment of existing buildings an easy task. The adapter is available in the sizes ½ inch x 15 mm to 2 inches x 54 mm.

Viega Megapress/Megapress S press-in branch connector DIRECT CONNECTION IN JUST TWO MINUTES.

Steel pipes are the synonym for long service lives and ruggedness. What happens however if an additional connection is intended to be installed in an existing installation system? What was previously only possible with a great deal of effort can now be done quickly, efficiently and conveniently using Viega's press-in branch connectors.



Flexible deployment

The Megapress press-in branch connectors with EPDM or FKM sealing elements are real problem-solvers when it comes to retrofitting connections to an existing steel pipe installation. The suitable complete tool set allows drilling holes in thick-walled steel pipes without elaborate preparatory work and pressing-in the new connection.

A commercially available drill and a Viega press machine (except for Picco) are perfect for using it. The press-in branch connectors are suitable for steel pipes as per DIN EN 10255, DIN EN 10220/10216-1 or DIN EN 10220/10217-1 in the sizes 11/2, 2, 21/2, 3, 4, 5 and 6 inches and available with a 34 inch internal thread. A reducer to ½ inch internal thread is also available.

Up to 80% faster

The press-in branch connector can save up to 80% on installation time compared to welding in new connections. The physical strain for the installer is reduced, and thanks to the factory-fitted profiled sealing elements (EPDM or FKM) the connection between the pipe and the connector is permanently sealed after only two minutes.



1. Attach a special drill guide on the steel pipe to guide the drilling shaft.



2. Drill the hole with the drilling machine and remove drill guide.



4. A perfect steel pipe connection, e.g. for a thermometer, a manometer or drainage.

A clean affair

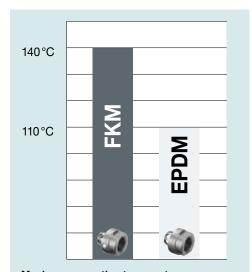
Installing a new connection in the steel pipe is not only easy but also clean. A workshop vacuum cleaner can be attached to the drill guide and swarf produced by drilling can be extracted directly.

Saves costs and space

The press-in branch connector is a cost and space-saving solution for subsequent installation of a new connection. The pipe is spot-drilled only and not entirely disconnected as e.g. when installing a T-piece. This allows using the press-in branch connector even at locations which are difficult to access.

Fast and safe before, during, and after installation

The press-in branch connector is fast and efficient not only while installing it but also before and after. The positioning aid significantly simplifies proper alignment of the press-in branch connector on the pipe. This ensures a higher level of safety. Thanks to cold press technology even water flowing out with a delay for example in the piping system is no problem for installing the connection.



Maximum operating temperatures of the two different press-in branch connector types

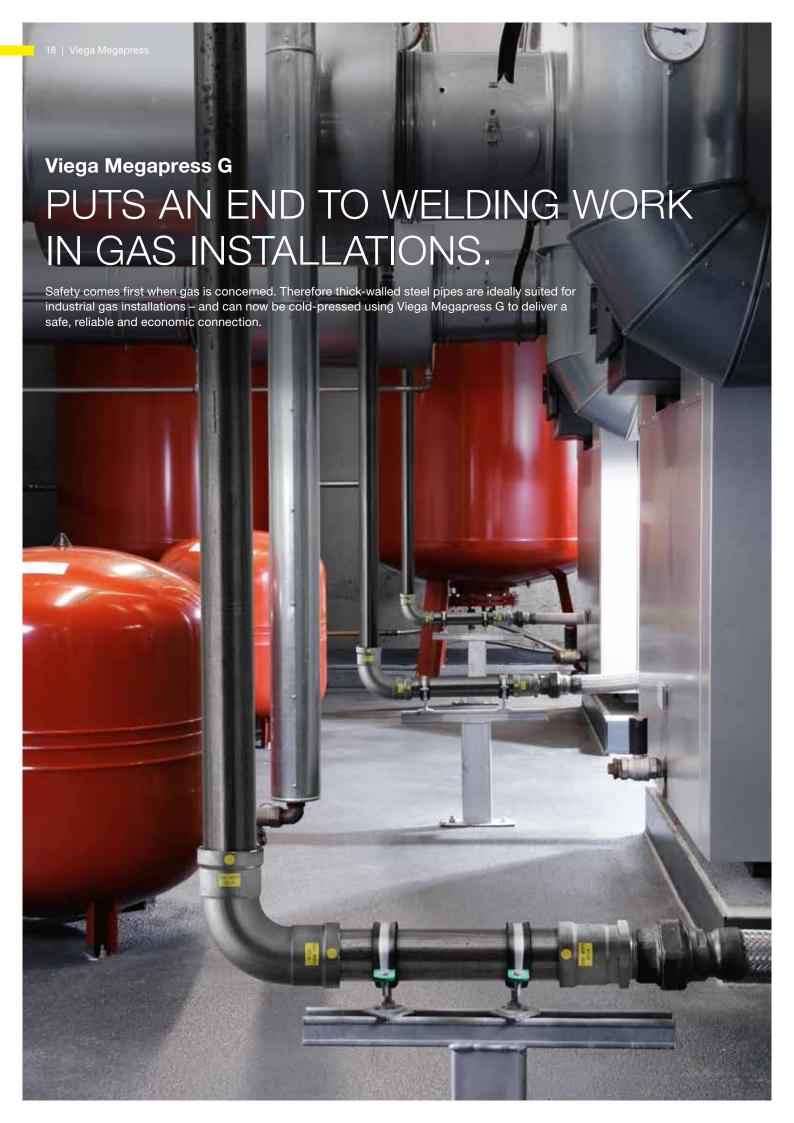
Waiting times and downtimes of the system are reduced to the minimum.

In addition you find the installation steps on: viega.com/Video-megapress

The Megapress press-in branch connectors are not suitable for gas installations.



The tool set for the press-in branch connector includes all parts necessary for subsequent installation of connections in existing pipelines: drill guide, drilling shaft, press machine insert and positioning aid.



Tried-and-tested quality

Cold press technology now finds its way into gas installations by Viega Megapress G. The connector is almost identical with Viega Megapress: a base unit of formed-pipe steel material 1.0308 with a zinc-nickel coating. A combination that has been tried and tested already in many gas installations in Europe and the USA.

Applications	Certification
Natural and liquid gases according to DVGW Worksheet G 260	DVGW
Fuel oil and diesel fuels	DIBt
Shipbuilding	DNV/GL, LR, RINA
Industry	TÜV, KITEMARK














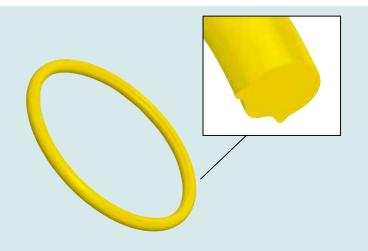
Tried-and-tested safety

No doubt about it – Megapress G also offer the largest possible safety in installation because it also comes with the proven Viega SC-Contur. Any inadvertently unpressed connectors can be immediately detected during the dry leakage test. The Megapress G press connectors fulfil their function not only at a pressure point but over the entire testing range between 22 mbar and 3 bar. That even exceeds the requirements of standards and regulations.



Profile sealing element made of HNBR

The technical specifications of the material are tuned to being used in gas installations as well as fuel oil and diesel fuel systems. The Megapress G sealing element also encloses the pipe on three points at the same time thus ensuring that the connection is absolutely leakproof even with rough pipe surfaces.



Viega Megapress G can be used in a multitude of applications WITHSTANDS ALL - EVEN THE HIGHEST REQUIREMENTS.

Viega Megapress G covers a broad installation spectrum with a large number of new components such as elbows, sleeves, T-pieces, flanges, threaded adapters and screwed connections in sizes from ½ to 2 inches. The system is approved both for natural and liquid gases according to DVGW Worksheet G 260 and for installation systems according to DVGW-TRGI 2018 and TRF 2012. The system is also suitable for media such as fuel oil, diesel, compressed air, as well as for use in industrial systems. In addition, Viega Megapress G is HTR-tested and approved for use to the maximum operating pressure of 5 bar (MOP 5). Ideal preconditions for reliable gas installations.



Up to 60% faster

The great advantage of Megapress G: It is no longer necessary to weld thickwalled steel pipes from ½ to 2 inches and all the negative side-effects of welding are done with. This makes Megapress G above all interesting for buildings with high fire loads and fire protection requirements. Work is also made much easier as already available press tools can simply be used to establish a permanently tight pipe connection within a few seconds. To summarise, installing Megapress G is, with regard to the connection method, up to 60% faster than welding – and up to 100% safer.



More than just gas

Industrial gas installations are one of the central areas of application for Megapress G. Nevertheless, the system can do even more. Megapress G can also be used for installation of fuel oil

and diesel fuel systems as well as compressed air systems with oil-containing media over 25 mg/m3. Regardless whether pipes of threaded or boiler pipe quality are used for installation or whether the pipe is seamless, welded, galvanised,

industrially painted, epoxy-resin coated or black. Megapress G can be used for pressing all pipes according to DIN EN 10255, DIN EN 10220/10216-1 or DIN EN 10220/10217-1 (for details, refer to p. 24).





REASONS FOR VIEGA MEGAPRESS G

- Suitable for natural and liquid gases according to DVGW Worksheet G 260 and for fuel oil and diesel fuel systems.
- Economical thanks to up to 60% less installation time when compared with welding with regard to the connection method.
- Absolutely fire-safe, because neither flames nor fumes arise with cold press technology.
- No additional time and cost expenditure for fire protection precautions.
- Safety thanks to the Viega SC-Contur.
- Presses thick-walled steel pipes with nominal connection diameters from ½ to 2 inches, irrespective of whether the pipe is seamless, welded, black, galvanised or epoxy resin coated.

Viega Pressguns

INTELLIGENT PRESS TECHNOLOGY THAT IS SETTING NEW STANDARDS.

Maximum endurance thanks to brand new battery technology, optimised handling even in confined spaces and with tailor-made accessories for every application: the new Viega Pressguns are impressive in every respect and make the pressing process easier than ever before, no matter what the pipe dimensions.



THE VIEGA SYSTEM CASE

- New case system, compatible with commercially available case and vehicle systems (Sortimo)
- Individual cases can be combined (including trolley option)
- Standardised case bodies with individual inserts for maximum future-proofing
- Straightforward handling and maximum flexibility due to separation of Pressgun and press jaws
- Extremely robust, splash-proof design
- Loading capacity per case: 25 kg
- Find out more: viega.com/SystemCases



Secure storage for all Viega press tools: The Viega system cases offer maximum flexibility with separate cases for Pressguns and press jaws.

1. The Pressgun 6 Plus

- For metal press connector systems in the pipe dimensions 12 to 108 mm, for Megapress steel pipe connectors from % to 2 inch and for plastic piping systems from 12 to 63 mm.
- Pressing force 32 kN, pressing time approx. 4 sec., weight approx. 3.2 kg
- With Pressgun Press Booster for Megapress XL steel pipe connectors in the pipe dimensions 21/2, 3 and 4 inch
- Smart connectivity with the Viega Tool Services app via Bluetooth®
- Infinitely rotatable press jaw fixture
- Two LEDs ensure optimised illumination of the pressing
- Up to 35% more pressings thanks to new battery technology and optimised, more efficient components
- Servicing interval 40,000 pressings/4 years, automatic safety shutdown after 42,000 pressings
- Built-in attachment points for carrying strap or balancer

2. The Pressgun Picco 6 Plus

- For metal press connector systems in the pipe dimensions 12 to 35 mm, for Megapress steel pipe connectors from % to % inch and for plastic piping systems from 12 to 40 mm.
- Pressing force 24 kN, pressing time under 4 sec., weight approx. 1.6 kg
- Smart connectivity with the Viega Tool Services app via Bluetooth®
- The compact inline design enables one-hand operation
- New 12 V battery system with improved endurance
- Servicing interval 40,000 pressings/4 years, automatic safety shutdown after 42,000 pressings

3. The Pressgun 6 and Pressgun Picco 6

- Pressgun 6 for metal press connector systems in the pipe dimensions 12 to 108 mm, for Megapress steel pipe connectors from % to 2 inch and for plastic piping systems from 12 to 63 mm. Pressing force 32 kN, pressing time approx. 5.5 sec, weight approx. 3.6 kg
- Pressgun Picco 6 for metal press connector systems in the pipe dimensions 12 to 35 mm, for Megapress steel pipe connectors from % to ¼ inch and for plastic piping systems from 12 to 40 mm. Pressing force 24 kN, pressing time approx. 4.5 sec., weight approx. 2.6 kg
- Press jaw fixture rotatable through 270°
- Built-in attachment points for carrying strap or balancer

4. The Pressgun 6 B

- For metal press connector systems in the pipe dimensions 12 to 108 mm, for Megapress steel pipe connectors from % to 2 inch and for plastic piping systems from 12 to 63 mm. Pressing force 32 kN, pressing time approx. 5 sec, weight approx. 3 kg
- Press jaw fixture rotatable through 180°
- Ideal for high and low temperatures thanks to battery-free mains operation
- Servicing interval every 2 years, with no limit on the number of pressing operations



Enables pressing of thick-walled steel up to 4 inch: the Pressgun Press Booster.



CLEVER: THE VIEGA TOOL SERVICES APP

The Viega Tool Services app allows users to control the Viega Pressgun 6 Plus and Pressgun Picco 6 Plus interactively. Once the smart Viega Pressguns have been registered and connected to the app on the user's smartphone via Bluetooth®, their operating state can be read out at any time. The battery status can be viewed on the app, along with the number of pressings. In addition, advanced functions can be used to set up the device.



Download the new Viega Tool Services app now.



For more information on Viega Pressguns, press jaws and the matching accessories: viega.com/SystemPressTools

Viega Megapress

PIPE OVERVIEW.

Viega Megapress G: Steel pipes of boiler pipe quality (pipe series 1) and of threaded pipe quality according to the following two tables can be used with Megapress G.

		Meg	apress G – boiler pipe qu	ality – pipe series 1	
Thread size	Nominal width DN	Nominal external diameter [mm]	External diameter incl. coating [mm]	Pipe wall thickness DIN EN 10220/10216-1 seamless steel pipes [mm]	Pipe wall thickness DIN EN 10220/10217-1 longitudinal seam steel pipes [mm]
1/2	15	21.3	20.8-21.8	2.0-3.2	2.0-3.2
3/4	20	26.9	26.4-27.4	2.3-3.2	2.0-3.2
1	25	33.7	33.2-34.2	2.6-4.0	2.0-4.0
11⁄4	32	42.4	41.9-42.9	2.6-4.0	2.3-4.0
1½	40	48.3	47.8-48.8	2.6-4.0	2.3-4.0
2	50	60.3	59.7-60.9	2.9-4.5	2.3-4.5

size nal diameter incl. coating series H in accordance with series M in accordance	Megapress G – threaded pipe quality					
¾ 20 26.9 26.5-27.3 3.2 2.6 1 25 33.7 33.3-34.2 4.0 3.2 1¼ 32 42.4 42.0-42.9 4.0 3.2	size		nal diameter	incl. coating	series H in accordance with	Pipe wall thickness medium series M in accordance with DIN EN 10255 [mm]
1 25 33.7 33.3-34.2 4.0 3.2 1¼ 32 42.4 42.0-42.9 4.0 3.2	1/2	15	21.3	21.0-21.8	3.2	2.6
1½ 32 42.4 42.0-42.9 4.0 3.2	3/4	20	26.9	26.5-27.3	3.2	2.6
	1	25	33.7	33.3-34.2	4.0	3.2
1½ 40 48.3 47.9–48.8 4.0 3.2	11⁄4	32	42.4	42.0-42.9	4.0	3.2
	1½	40	48.3	47.9-48.8	4.0	3.2
2 50 60.3 59.7-60.8 4.5 3.6	2	50	60.3	59.7-60.8	4.5	3.6

Viega Megapress: The following steel pipes of boiler pipe quality and threaded pipe quality are suitable for Megapress connectors and press-in branch connectors (EPA). The different pipes include seamless (S) and longitudinal seam (W) pipes.

Megapress	Megapress/Megapress~S-DIN~EN~10220/10216-1~and~DIN~EN~10220/10217-1-boiler~pipe~quality-pipe~series~1,~2~and~3~a				
Thread size	Nominal width	Nominal external diameter	External diameter incl. coating	Pipe wall thickness DIN EN 10220/10216-1 seam- less steel pipes	Pipe wall thickness DIN EN 10220/10217-1 longi- tudinal seam steel pipes
[Inch]	DN	[mm]	[mm]	[mm]	[mm]
3/8	10	17.2	16.7-17.7	1.8-4.5	1.4-4.0
1/2	15	21.3	20.8-21.8	2.0-5.0	1.4-4.5
3/4	20	26.9	26.4-27.4	2.0-8.0	1.4-5.0
1	25	33.7	33.2-34.2	2.3-8.8	1.4-8.0
-	32	38.0	37.5-38.5	2.6-10.0	1.4-8.8
11⁄4	32	42.4	41.9-42.9	2.6-10.0	1.4-8.8
-	40	44.5	44.0-45.0	2.6-12.5	1.4-8.8
1½	40	48.3	47.8-48.8	2.6-12.5 (2.3-4.0 EPA)	1.4-8.8 (2.3-4.0 EPA)
-	50	57.0	56.4-57.6	2.9-14.2	1.4-10.0
2	50	60.3	59.7-60.9	2.9-16.0 (2.3-4.5 EPA)	1.4-10.0 (2.3-4.5 EPA)
21/2	65	76.1	75.3-76.9	2.9-20.0 (2.6-4.5 EPA)	1.4-10.0 (2.6-4.5 EPA)
3	80	88.9	88.0-89.8	3.2-25.0 (2.6-5.0 EPA)	1.4-10.0 (2.6-5.0 EPA)
4	100	114.3	113.2–115.4	3.6-32.0 (2.6-5.4 EPA)	1.4-11.0 (2.6-5.4 EPA)
5	125	139.7	138.3-141.1	2.9-5.4	2.9-5.4
6	150	168.3	166.6-170.0	2.9-5.4	2.9-5.4

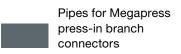
Mega _l Thread size	press/Meg Nominal width	gapress S – DIN E Nominal external diameter	N 10255 – threaded pipe External diameter incl. coating	quality – heavy series H an Pipe wall thickness for heavy series H	
[Inch]	DN	[mm]	[mm]	[mm]	[mm]
3/8	10	17.2	16.7-17.5	2.9	2.3
1/2	15	21.3	21.0-21.8	3.2	2.6
3/4	20	26.9	26.5-27.3	3.2	2.6
1	25	33.7	33.3-34.2	4.0	3.2
11/4	32	42.4	42.0-42.9	4.0	3.2
1½	40	48.3	47.9-48.8	4.0	3.2
2	50	60.3	59.7-60.8	4.5	3.6
21/2	65	76.1	75.3-76.6	4.5	3.6
3	80	88.9	88.0-89.5	5.0	4.0
4	100	114.3	113.1-115.0	5.4	4.5
5	125	139.7	138.5-140.8	5.4	5.0
6	150	165.1	163.9-166.5	5.4	5.0

ı	Megapres	ss/Megapress S	- DINEN 10255 - thr	eaded pipe quality	- pipe type L and pip	e type L1
Thread size [inch]	Nominal width DN	Nominal external diameter [mm]	External diameter incl. coating pipe type L [mm]	Pipe wall thickness pipe type L [mm]	External diameter incl. coating pipe type L1 [mm]	Pipe wall thickness pipe type L1 [mm]
3/8	10	17.2	16.7-17.4	2.0	16.7-17.4	2.0
1/2	15	21.3	21.0-21.7	2.3	21.0-21.7	2.3
3/4	20	26.9	26.4-27.1	2.3	26.4-27.1	2.3
1	25	33.7	33.2-34.0	2.9	33.2-34.0	2.9
11/4	32	42.4	41.9-42.7	2.9	41.9-42.7	2.9
1½	40	48.3	47.8-48.6	2.9	47.8-48.6	2.9
2	50	60.3	59.6-60.7	3.2	59.6-60.7	3.2
21/2	65	76.1	75.2-76.0	3.2	75.2-76.3	3.2
3	80	88.9	87.9-88.7	3.2	87.9-89.4	3.6
4	100	114.3	113.0-113.9	3.6	113.0-114.9	4.0
5	125	139.7	138.5-140.8	4.5	-	-
6	150	165.1	163.9–166.5	4.5	-	_

	Mega	press/Megapress S - DIN	EN 10255 – threaded pipe quality-	pipe type L2
Thread size [inch]	Nominal width DN	Nominal external diameter	External diameter incl. coating	Pipe wall thickness
% 3%	10	[mm] 17.2	[mm] 16.7–17.1	[mm] 1.8
1/2	15	21.3	21.0-21.4	2.0
3/4	20	26.9	26.4-26.9	2.3
1	25	33.7	33.2-33.8	2.6
11⁄4	32	42.4	41.9-42.5	2.6
11/2	40	48.3	47.8-48.4	2.9
2	50	60.3	59.6-60.2	2.9
21/2	65	76.1	75.2-76.0	3.2
3	80	88.9	87.9-88.7	3.2
4	100	114.3	113.0-113.9	3.6



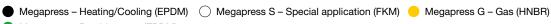
Pipes for Megapress connectors Pipes for Megapress connectors and Megapress press-in branch connectors



Viega Megapress


THE PRODUCT RANGE.

The product lines Viega Megapress and Megapress G are ideally tuned to the installation of thick-walled steel pipes. They offer a broad selection and high flexibility in installation with a large number of different connectors, such as e.g. sleeves, elbows, threaded adapters, reducers, T-pieces, and flanges. The Viega Megapress product line is available in the sizes %, ½, ¾, 1, 1¼, 1½, 2, 2½, 3, and 4 inches and is rounded off by adapters and reducing sleeves for steel pipes with external diameters 38.0, 44.5 and 57.0 mm. Viega Megapress G is available in sizes ½, ¾, 1, 1¼, 1½, and 2 inches.



Megapress – Potable water (EPDM)

















4212.5



4312.7



4212.2 4312.2



4275.8 4375.8



O 4211XL



O 4212XL



4216XL



O 4216.1XL



4226XL



O 4226.1XL



4215XL



O 4215.5XL



4259XL 4259.1XL 4259.6XL



4256XL
 √
 4256XL
 √
 √
 √
 √
 √
 √
 √
 √
 √
 √
 √
 √
 √
 √
 √
 √
 √
 √
 √
 √
 √
 √
 √
 √
 √
 √
 √
 √
 √
 √
 √
 √
 √
 √
 √
 √
 √
 √
 √
 √
 √
 √
 √
 √
 √
 √
 √
 √
 √
 √
 √
 √
 √
 √
 √
 √
 √
 √
 √
 √
 √
 √
 √
 √
 √
 √
 √
 √
 √
 √
 √
 √
 √
 √
 √
 √
 √
 √
 √
 √
 √
 √
 √
 √
 √
 √
 √
 √
 √
 √
 √
 √
 √
 √
 √
 √
 √
 √
 √
 √
 √
 √
 √
 √
 √
 √
 √
 √
 √
 √
 √
 √
 √
 √
 √
 √
 √
 √
 √
 √
 √
 √
 √
 √
 √
 √
 √
 √
 √
 √
 √
 √
 √
 √
 √
 √
 √
 √
 √
 √
 √
 √
 √
 √
 √
 √
 √
 √
 √
 √
 √
 √
 √
 √
 √
 √
 √
 √
 √
 √
 √
 √
 √
 √
 √
 √
 √
 √
 √
 √
 √
 √
 √
 √
 √
 √
 √
 √
 √
 √
 √
 √
 √
 √
 √
 √
 √
 √
 √
 √
 √
 √
 √
 √
 √
 √
 √
 √
 √
 √
 √
 √
 √
 √
 √
 √
 √
 √
 √
 √
 √
 √
 √
 √
 √
 √
 √
 √
 √
 √
 √
 √
 √
 √
 √
 √
 √
 √
 √
 √
 √
 √
 √
 √
 √
 √
 √
 √
 √
 √
 √
 √
 √
 √
 √
 √
 √
 √
 √
 √
 √
 √
 √
 √
 √
 √
 √
 √
 √
 √
 √
 √
 √
 √
 √
 √
 √
 √
 √
 √
 √
 √
 √
 √
 √
 √
 √
 √
 √
 √
 √
 √
 √
 √
 √
 √
 √
 √
 √
 √
 √
 √
 √
 √
 √
 √
 √
 √
 √
 √
 √
 √
 √
 √
 √
 √
 √
 √
 √
 √
 √
 √
 √
 √
 √
 √
 √
 √
 √
 √
 √
 √
 √
 √
 √
 √
 √
 √
 √
 √
 √
 √
 √
 √
 √



4218XL



O 4217.2XL



○ 4215.1XL



O 4213XL



O 4214XL



4213.2



Viega GmbH & Co. KG Viega Platz 1

57439 Attendorn Germany

Phone +49 (0) 2722 61-0

viega.com

